# Handelsbanken Høyrente (A1 SEK)

The fund is actively managed fixed income fund and invests in interest-bearing securities issued by issuers with Norwegian or Nordic domicile, in NOK or another currency, as well in interest-bearing securities issued by non-Nordic issuers, in NOK or another currency. A maximum of 50% of the fund's value may be invested in interest-bearing securities issued by issuers without a Norwegian domicile. In addition, a maximum of 10% of the fund's value may be invested in interest-bearing securities issued by non-Nordic issuers, in NOK or another currency other than NOK. The fund's value may be denominated in different currencies, however, a maximum of 2% of the fund's value may have exposure to a currency risk. For further information, please refer to the fund's prospectus. The fund is reported as an Article 8 fund pursuant to EU regulation 2019/2088 on sustainability-related disclosures in the financial services sector (SFDR).

16.05.2024

#### Performance

YTD	1 week	1 mth.	3 mån	1 year	5 years	10 years
4.28%	0.22%	1.03%	2.71%	12.19%	5.20%	8.37%

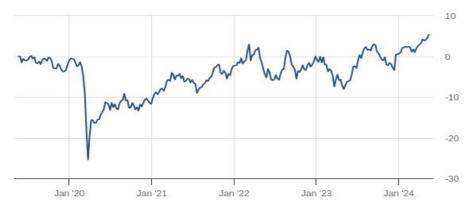
### Average performance

Average. perf.	2 years	3 years	5 years	10 years
Fund <sup>1</sup>	2.62%	2.76%	0.86%	1.79%
Index <sup>2</sup>	-0.24%	1.01%	-0.64%	0.08%

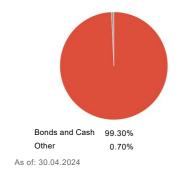
<sup>1</sup> Calculated on the fund's monthly closing price

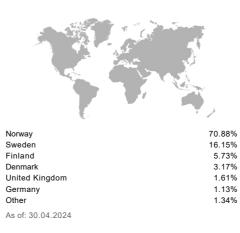
<sup>2</sup> Benchmark index: Solactive ESG Nordic 0-1y NOK Hedged TR Index. The information in the table refers to the benchmark index valid at any given time. In the event the fund has previously had other benchmark indexes, this information can be found in the fund's annual report.

#### Five years performance



#### Portfolio





#### Fund manager



#### **Kevin Liang**

Experience in the fund industry 2000. Portfolio Manager since 25 August 2017.

Main category Risk Rate Reporting Currency Price/Trade Total Rating™	3 131.68 (16.05.2024) SEK Daily ★
Minimum investment Monthly savings Traded on the Internet Management Fee Entry charge Exit charge	0 SEK 0 SEK No 0.5% 0% 0%
Fund assets Distribution per fund unit Distribution date Fund, date of launch Share class, date of launch	5,002 MSEK - - 25.08.2017 <sup>1</sup> 26.01.2018

<sup>1</sup> Fondens kurshistorik före startdatum härleds från fusionen (25 september 2017) då Handelsbanken Høyrente (Norge) lades samman med Handelsbanken Høyrente (Sverige). Placeringsinriktningen är efter fusionen oförändrad och Handelsbanken Fonder AB (Sverige) är förvaltare efter fondernas fusion.

#### Largest holdings

Skandinaviska Enskilda Banken AB (publ) 5.125%	3.28%
LINK Mobility Group Holding ASA 3.375%	3.09%
SpareBank 1 SMN 5.38%	2.81%
SalMar ASA 6.08%	2.60%
Bewi Asa 7.087%	2.31%
Nordea Bank ABP 6.125%	2.03%
Sparebanken Sor 5.37%	2.01%
Mandatum Life Insurance Company Limited 1.875%	1.73%
DnB Bank ASA 8.22%	1.64%
SpareBank 1 Ostlandet 5.18%	1.62%

Historical yields are not a guarantee of future returns. A fund can both increase and decrease in value and it is not guaranteed that you will recover the entire invested amount. Note that a fund with risk level 5-7, as stated in the fund's fact sheet (KID), can vary greatly in value due to the fund's composition and management methodology. The prospectus, fund rules and KID are available under each fund. <u>Summary of investors' rights.</u>

The fund's fact sheet, risk level, fund rules and prospectus are available at www.handelsbanken.se/funds. Handelsbanken does not assume liability for any errors in the information.

#### www.handelsbanken.se/funds

## Handelsbanken